

A guide to common deepsea invertebrates in New Zealand waters Second edition





A guide to common deepsea invertebrates in New Zealand waters

Second edition

Compiled by

D. M. Tracey

O. F. Anderson

J. R. Naylor

NIWA Private Bag 14901 Wellington

Published by Ministry of Fisheries Wellington 2007

ISSN 1176-9440

© Ministry of Fisheries 2007

Citation:

Tracey, D.M.; Anderson, O.F.; Naylor, J. R. (Comps.) A guide to common deepsea invertebrates in New Zealand waters. New Zealand Aquatic Environment and Biodiversity Report No. 10. 282 p.

Design by Erika Mackay

Preface		4		
Purpose of the guide	•	5		
Structure of the guid	е	5		
Instructions for collec	ction at sea	5		
Acknowledgments		6		
Phyla at a glance an	d group codes	7		
Table 1: Full list of to	ıxa in guide	19		
Individual guide shee	ets			
Porifera	Sponges	27		
Cnidaria	Anemones, corals, jellyfish, hydroids	47		
Annelida	Bristle worms, leeches	81		
Mollusca	Chitons, bivalves, sea snails, sea slugs, octopus, squid, tusk shells	91		
Arthropoda	lsopods, amphipods, mysids, prawns, lobsters, crabs, barnacles, sea spiders	133		
Bryozoa	Bryozoans, moss animals, lace-corals, sea mats	197		
Echinodermata	Sea-stars, brittle stars, sea urchins, sea cucumbers, feather stars, sea lilies	203		
Tunicata	Sea squirts, salps	265		
Index 1 (taxon list orde	red alphabetically by common name)	271		
Index 2 (taxon list orde	red alphabetically by scientific name)	275		
Index 3 (taxon list orde	ndex 3 (taxon list ordered alphabetically by MFish code)			

Worldwide, fisheries managers are facing concerns about the effects of fishing, not only on fish stocks, but also on other species caught incidentally during fishing, particularly those that live on the sea floor. Although these organisms are not part of New Zealand's Quota Management System, catch records of all species are recorded whenever possible by Ministry of Fisheries observers and scientists during commercial fishing trips and research surveys. In 2004, the Ministry of Fisheries published two pictorial identification guides on deepsea invertebrates and offshore crabs to enable observers and researchers to recognise these organisms more easily, and to improve the standard of catch records of these species.

We are pleased to announce this expanded, updated version of the original guides. This Guide to Common Deepsea Invertebrates in New Zealand Waters (Second edition) amalgamates the two 2004 guides, and incorporates a further 98 species. Identification sheets are provided for over 200 invertebrate species, each with an improved colour image and a description of the key diagnostic features. Taxonomic experts have had direct input to each section to provide up-to-date knowledge. Most of the species in the guide are commonly encountered when trawling in water depths of more than 200 m.

The updated guide continues to build on the knowledge and expertise gained by marine scientists during the last 30 years of research in New Zealand waters. With more accurate identification, trends in the capture and distribution of incidental bycatch can be better monitored.

The ongoing development of accessible identification guides is an important step towards the goal of a healthy aquatic environment, as given in the Ministry of Fisheries Statement of Intent 2006–2011.

Pamela Mace Chief Scientist Ministry of Fisheries, February 2007



PURPOSE OF THE GUIDE

In New Zealand, invertebrates caught on or close to the seabed (termed 'benthic' in this guide) are identified and weighed by observers or researchers on board commercial and research trawlers. Because identification can be difficult, recording of the invertebrate catch while at sea has been variable, and specimens of many species have had to be retained for later examination by experts ashore.

This guide will enable observers and researchers to more readily identify the more common organisms while at sea, thereby streamlining the process of recording bycatch species. Over 180 benthic invertebrate taxa caught in New Zealand waters are included in the guide (Table 1). The guide provides images of each taxon, written descriptions of the main diagnostic features and details that will assist users to distinguish specimens from similar or closely related organisms. Although the descriptions provided have been checked by taxonomic experts, the guide does not replace formal taxonomic texts.

STRUCTURE OF THE GUIDE

The first section 'Phyla at a glance and group codes' provides a general anatomical description of each phylum and provides representative images of typical phylum species (pages 9–18). This will assist users to distinguish the phyla, as well as their classes and orders, and to place organisms in the correct higher taxon. The phyla description section is followed by a reference table (Table 1) which lists all taxa included in the guide. The group codes are used when identification to a low level is not possible.

Phyla in Table 1 and the identification sheets are arranged in conventional phylogenetic order, from structurally and anatomically less advanced groups (sponges), to the more advanced (echinoderms and tunicates). Each phylum is colour coded.

The identification sheets assume some prior biological knowledge. General notes on some morphological components used for identifying species within a taxon are provided where necessary. Each sheet contains the following information:

- Standard taxonomic hierarchy of the organism
- Scientific and common name
- 3-letter Ministry of Fisheries code
- Illustration (line drawing or photograph)
- Distinguishing features
- Colour
- Size
- Distribution
- Depth
- Similar species
- References

INSTRUCTIONS FOR COLLECTION AT SEA

The intention of the guide is to assist in the identification of the common deepsea benthic fauna in the New Zealand region. If you are not confident that you can identify the organism to species, genus, or family level, (i.e. guide sheet level), then we encourage the use of the codes provided in the Phyla At A Glance section (pages 9–18), and retain the specimen for identification ashore.

Specimens should be retained under the following circumstances:

- identification beyond phylum level is uncertain
- the specimen has been caught outside the given depth range or distribution
- they have been specifically requested by the Ministry of Fisheries

If samples or subsamples are retained, they should be preserved according to the facilities and materials available, and the following instructions should be followed.

Handling instructions: observers

- Place the benthic sample or a representative sub-sample of the organism in a plastic bag, separating the groups/species (particularly the sponges).
- Write the trip number and station number on a label, in pencil, and put inside the bag.
- Freeze immediately.

If the organism is fragile (e.g., a crab or prawn), place in a container of seawater and freeze. Dead shells are not to be recorded on catch forms, but dead shell specimens can be retained for taxonomists.

Please follow the Transport Instructions in the MFish Observer Manual, and send by frozen freight to: Collections Manager, NIWA, 301 Evans Bay Pde, Greta Pt, Kilbirnie, Wellington.

Note: Check the Observer Manual for instructions regarding specific project requests for samples by DOC or MFish. In some projects, the destination of samples may be different from the address given above.



Handling instructions: researchers

Freeze benthic organisms (as above), or, if chemicals are available, carry out instructions for the relevant phyla as described below. Use plastic containers large enough to avoid crowding the specimen, at least 5:1 volume of liquid. If large numbers of an organism are requested, freeze in bulk.

Different fixation and preservation methods are used depending on the purpose, e.g., samples for DNA analysis must be frozen or preserved in ethanol.

For taxonomic work, initially use 5-10% buffered formalin as a fixative (10% formalin = 4% formaldehyde solution) or 95+ % ethanol (EtOH) as a direct preservative.

Use a liquid volume at least 5-10 times that of the animal because water released from the body and tissues of the animal will dilute the fixative or preservative. For large specimens, use a syringe or knife to help fixative or preservative penetrate the tissue. The shells of minute molluscs (<5 mm) are highly susceptible to the acidic effects of formalin, so transfer to 80% ethanol within 2 days of fixation (if using formalin). After initial fixation or preservation, use 70-80% ethanol for long term storage.

Material for DNA studies should be frozen or preserved and stored in 95+ % ethanol. Specimens fixed in formalin are almost useless for DNA studies.

Cnidaria

Hydroids, seafans, black corals, gorgonians
– fix and preserve in 75% ethanol
Anemones – fix in 10% formalin (it is essential
to inject the body cavity) and store in 75%
ethanol or 10% formalin

Annelida

Bristle worms, sea worms – fix in 10% formalin and store in 75% ethanol

Mollusca

Shelled forms, including chitons – either fix in 10% formalin and store in 75% ethanol, or fix and store in 80% ethanol



Sea slugs – fix in 10% formalin and store in 75% ethanol

Octopus and squid – fix in 10% formalin (essential to inject body cavity!) and store in 75% ethanol

Arthropoda

Prawns, lobsters, barnacles, isopods, amphipods, sea spiders – fix and store in 75% ethanol (replace after a couple of days)

• Echinodermata

Sea-stars, brittle stars, sea urchins, sea cucumbers, feather stars, sea lilies – preserve in 75% ethanol

Tunicata

Ascidians or sea squirts – Colonial: relax in seawater with a pinch of menthol crystals, then fix in 10% formalin, – Solitary: fix in 10% formalin

PROTECTED SPECIES: see page 50.


ACKNOWLEDGMENTS

This project was funded by the Ministry of Fisheries (ENV2005/20). Taxonomic information, general advice, images, and help in preparing this document were provided by NIWA personnel: S. Ahyong, N. Bagley, D. Bowden N. Bruce, M. Clark, M. Consalvey, N. Davey, D. Gordon, J. Grieve, M. Kelly, A-N. Lörz, E. Mackay, P. McMillan, P. Marriott, K. Neill, M.D. Oliver, M. Page, G.B. Read, A. Rowden, K. Schnabel, D. Stevens, R. Stewart, H. Sui. Contributions were also received from D.G. Fautin (University of Kansas, Lawrence, USA). D. M. Opresko (Oak Ridge National Laboratory, Tennessee, USA), J.A. Sanchez (Universidad de los Andes, Santafé de Bogotá D.C., Colombia), R. C. Willian (Northern Territory Museum, Australia), D.G. McKnight and J. Booth (on behalf of NIWA), B. Marshall and W.R. Webber (Te Papa Tongarewa, Museum of New Zealand, Wellington), S. O'Shea (Auckland University of Technology). For comprehensive reviews of version 1 of the guide we thank Keith Probert, (University of Otago), and Colin McLay, (Canterbury University).

D. Fisher (NIWA) and A. McKinnon and S. Lealand (Ministry of Fisheries) allocated the new Ministry of Fisheries species codes required. The "species" database used to produce the guide sheets was funded independently of this project by NIWA (NSOF project NNRC043 "Species ID tools").

We also thank the Ministry of Fisheries, particularly M. Livingston and M. Cryer for supporting the work on this expanded publication, and H. Palmer and Mike Beardsell (NIWA) for editorial comments.

All images are NIWA copyright.





Phyla at a glance and group codes



PHYLUM Porifera

COMMON NAME Sponges (ONG)

CLASSES Demospongiae, Hexactinellida,

Calcareous

Sessile (attached) growth forms spongy or stony to the touch, some with obvious glass splinter-like spicules. Can be encrusting, tubular, trumpet- or fan-shaped, massive mounds, spherical, stalked, or branching, ranging in size from tiny (5–10 cm) to huge (several metres long). Many are like fibreglass strands. The sponge body has no obvious animal features and is often mistaken for a plant. It is typically composed of a skeleton of siliceous (occasionally calcareous) spicules (glass-like fragments) that may be embedded in hard collagen (spongin) fibres.




PHYLUM Cnidaria

COMMON NAME Hydroids & Hydrocorals (HDR)

CLASS Hydrozoa

Small to moderate-sized coral-like forms, mostly colonial and generally attached, consisting of runners (attached to shells and rocks) with erect single or branching stems bearing tiny polyps. Some calcified hydroids e.g. hydrocorals of the family Stylasteridae, with microscopic polyps (right hand photo) resemble stony corals.



COMMON NAME Corals (COU), anemones (ANT)

CLASS Anthozoa

Large solitary polyps, much larger than those of hydroids, and almost always attached (1). Corals are a very diverse group. Stony corals (2) (SIA) have a calcareous skeleton that has radii; there are solitary and colonial species. Octocorals have polyps with 8 pinnate (feathery) tentacles. Some species are encrusting (stoloniferous), soft (SOC) (3) and mounded (e.g., Alcyoniidae), others are quill-like and embedded in sand or mud as a feathery stem (sea pens PTU), or erect and branching and very hard (gorgonians GOC) (4).

COMMON NAME Jellyfish (JFI)

CLASS Scyphozoa

Large medusae, comprising a jelly-like disk (umbrella) with the mouth and tentacles underneath. Most are free-swimming.



PHYLUM Annelida

COMMON NAME Bristle worms, sea worms (POL)

CLASS Polychaeta

The body is segmented and each segment bears a pair of paddle-like appendages with bristles, hence polychaeta (many bristles). At the head end there may be tiny eyes, sensory antennae, and tentacles that can be short and stubby or very long or fanlike. May live in burrows or tubes, or be free-living.




PHYLUM Mollusca

COMMON NAME Snails, sea slugs (GAS)

CLASS Gastropoda

Soft-bodied creatures with a broad, flat creeping sole or foot, generally protected with a well developed shell of one piece (often coiled, top & left image). The shell may be completely lacking or small and concealed within the body (sea slugs, right).



COMMON NAME Chitons (CHT)

CLASS Polyplacophora

Characteristically the shell is divided into 8 overlapping plates. Bilaterally symmetrical with an ovoid body with no eyes or tentacles on the tiny head.





COMMON NAME Mussels, clams, oysters (BIV)

CLASS Bivalvia

Laterally compressed with two shells, hinged dorsally, that completely enclose the body in most species. Burrowing bivalve species have a tongue-like foot and long muscular suction tubes or siphons.



COMMON NAME Tusk shells (SPH)

CLASS Scaphopoda


Deepwater molluscs with a distinctive tapering shell that has a hole at each end. The shell is cylindrical and shaped like an elephant's tusk. Some species grow up to 60 mm in length.



COMMON NAME Squid (SQX), octopus (OCP)

CLASS Cephalopoda

Squids (top) have an elongate, torpedo-like body with, 8 arms and 2 tentacles. Arms have 2 or more rows of stalked suckers with rings and/or hooks running the entire length; tentacles have 2 or more rows of suckers and/or hooks at the distal end. Octopuses (bottom) have a short globular saclike body and 8 arms (no tentacles) with unstalked suckers along their length.



PHYLUM Arthropoda

COMMON NAME Sea spiders (PYC)

CLASS Pycnogonida

Pycnogonids resemble spiders. The body is much reduced with 8–12 legs. The head has an obvious proboscis with adjacent appendages, a pair of which is used by males to carry egg masses.

COMMON NAME Krill (EUP)

CLASS Malacostraca

ORDER Euphausiacea

Shrimp-like plankton about 3 cm long. A shell-like carapace extends behind the head and forward as a rostrum, below which is a pair of stalked compound eyes. Unlike true shrimps, the sides of the carapace do not tightly enclose the gills.



COMMON NAME Sea slaters (ISO)

CLASS Malacostraca

ORDER Isopoda

Dorsoventrally flattened body with a shield-shaped head and no carapace. Most legs appear similar in shape and size. There are many parasitic forms (e.g., fish lice). Small to 2–5 cm long, although a few species are much larger.



COMMON NAME Sand hoppers (APH)

CLASS Malacostraca

ORDER Amphipoda

Body laterally compressed (compared with isopods) and antennae often relatively long, giving a shrimp-like appearance. There is no carapace. Generally 1 cm long or less (a few species are larger).




COMMON NAME Shrimps, prawns (NAT)

CLASS Malacostraca

ORDER Decapoda

Carapace well developed, often with a long rostrum. Five pairs of legs, of which any of the first 2 or 3 pairs may be large and chelate (clawed). Shrimps and prawns are often called natant decapods, (i.e. able to swim).





COMMON NAME Deep-sea blind lobsters (PLY)

CLASS Malacostraca

ORDER Decapoda

All legs, or the first four pairs, have pincers; these are long and slender on the first pair and small and short on the rest. Elongate, flattopped cephalothorax, bordered with sharp spines. Rostrum small, often with two spines. Eyes represented by pigment-free points at the front of carapace.



COMMON NAME Rock lobster (CRA),

Packhorse rock lobster (PHC)

CLASS Malacostraca

ORDER Decapoda

Rostrum small. Frontal horns over eyes. Large spiny antennae and spiny carapace. Pincers on females only — small and on last pair of legs. Photo is of packhorse lobster.



COMMON NAME Slipper (shovel-nosed)

lobsters (SLL)

CLASS Malacostraca

ORDER Decapoda

Rostrum very reduced. Second antennae modified to a hinged series of five, flat plates. Pincers on females only — small and on last pair of legs. Carapace flattened and often with strong spines on margins. Eyes are small.



COMMON NAME Clawed lobsters, scampi (SCI)

CLASS Malacostraca

ORDER Decapoda

Cylindrical carapace with well developed rostrum. First 3 pairs of legs clawed; first pair in the form of heavy chelipeds.

COMMON NAME True crab

(true crabs) (CRB)

CLASS

Malacostraca

ORDER

Decapoda

Abdomen reduced and tightly flexed beneath thorax. First legs in form of heavy chelipeds (having large claws); third legs never chelate. Eyes on the outside of second antennae.



COMMON NAME King crab

(lithodid crabs) (KIC)

CLASS

Malacostraca

ORDER

Decapoda

Abdomen asymmetrical (in females only) and flexed under thorax. First legs in the form of heavy chelipeds (claws); third legs never chelate. Appear to have only four pairs of legs because the fifth legs are much reduced and turned under the body. Eyes between antennae.



COMMON NAME Hermit crab

(hermit crabs) (PAG)

CLASS

Malacostraca

ORDER

Decapoda

Abdomen asymmetrical and housed within a gastropod shell or anemone or folded beneath the carapace. First pair of legs are chelipeds.



COMMON NAME Barnacles (BRN)


CLASS

Maxillopoda

ORDER

Thoracica

There are stalked (goose barnacles), left photo, and non-stalked (acorn barnacles), right photo. The mantle surface of any barnacle bears at least 5 major plates, which are pulled together for protection.





PHYLUM Sipuncula

COMMON NAME Peanut worms (SIP)

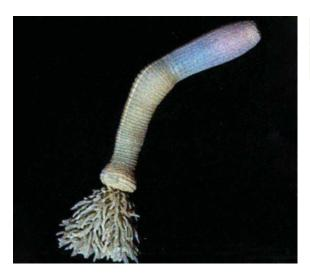
Unsegmented and rigid worm-like body divided into a narrow anterior section containing the mouth, surrounded by a fringe of tentacles, and a large posterior trunk. Gut is U-shaped, and the anus opens as a tiny pore in the anterior part of the body.



PHYLUM Echiura

COMMON NAME Spoon worms (EHI)

Unsegmented and soft, sausage-shaped body, with a scoop-like process (proboscis) at the head end; proboscis may be rather flattened and cannot be retracted into the trunk. The anus is at the posterior end of the body.



PHYLUM Priapulida

COMMON NAME Penis worms (PDL)

Elongate, with a retractable proboscis and extended trunk region. The proboscis is wider and ornamented with rib-like papillae and minute thorn-like spines. The trunk is covered with small spines or tubercles and is externally (not internally) segmented. There are 1 or 2 branched tail-like processes.





PHYLUM Bryozoa

COMMON NAME Moss animals, sea mats, lace corals (COZ)

A very diverse group, forming colonies of tiny boxor tube-like individual zooids. Colonies may be a few centimetres in height or diameter, being erect and bushy, flat and encrusting, large and lacy, or coral-like. Individual zooids rarely exceed 1 mm in length.

PHYLUM

Brachiopoda

COMMON NAME Lamp shells (BPD)

Resemble bivalve molluscs, but the valves enclose the body dorsally and ventrally rather than laterally. Ventral valve typically larger than the dorsal, unlike most clams which have two equal valves. Each valve is bilaterally symmetrical and may be ornamented with concentric growth lines and a fluted or spiny surface. Attached species have a short stalk emerging from the hinge area of the valves.



PHYLUM


Echinodermata

COMMON NAME Sea stars (ASR)

CLASS

Asteroidea

Star-shaped, free-moving echinoderms with prominent rays or arms projecting from a central area and usually covered with calcareous plates and spines. Arm usually wider at the base, merges into the disc (in contrast to ophiuroids). At least 5, and often many more, arms and in some species these may be so short that the body appears pentagonal.



COMMON NAME Brittle stars, basket stars (OPH)

CLASS

Ophiuroidea

Extremely long, slender flexible arms, clearly differentiated from the central disc. The arms are much branched in basket stars.

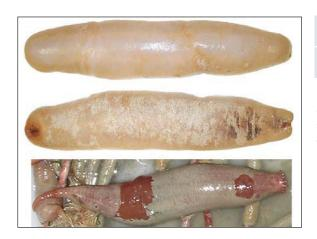




COMMON NAME Sea urchins (ECN)

CLASS Echinoidea

Body called a test, covered with spines and without arms. Circular or oval and the test often spherical. Irregular echinoids, such as the sand dollars and heart urchins, are flattened and have much smaller and far more numerous spines.



COMMON NAME Sea cucumbers (HTH)

CLASS Holothuroidea

Elongated cylindrical body with a circle of tentacles around the mouth. There is no obvious calcareous skeleton (unlike sea urchins). Instead, microscopic calcareous elements called spicules are embedded in the skin; a few species have spicules in dense numbers and can be very firm.



COMMON NAME Feather stars and sea lilies (CRN)

CLASS Crinoidea

Free-living or attached by a stalk with root-like processes to the substratum. Arms are pinnately branched (feather-like). In contrast to other echinoderms, the mouth faces upwards.

PHYLUM

Tunicata

COMMON NAME Tunicates, sea squirts (ASC)

CLASS

Ascidiacea

Attached, colonial or solitary. One end is attached to the substratum and the other contains two openings that may be extended as separate siphons. Body feels gelatinous or leathery and has a basket shape. Colonial forms can resemble sponges (or even encrusting bryozoans); tunicate individuals can be recognised by their small siphonal openings.

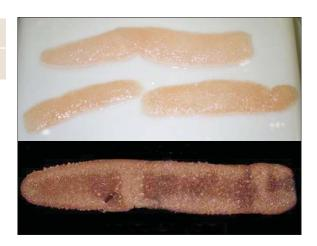


COMMON NAME Salps (SAL)

CLASS

Thaliacea

Salps may be solitary or colonial, are gelatinous, transparent, free-swimming and planktonic. Siphons are at opposite ends of body (cf. tunicates).



	Tab taxo	le 1: Full i in guide	list of	

Class or Order

Family

Table 1: Summary of the 204 taxa included in this guide. Phyla are arranged in conventional phylogenetic order and then within phyla, the table is sorted alphabetically by class/order (suborder for natant decapods), then family, then species name.

Scientific name

Mfish

code

Page

s, species; g, genus; f, family; f+, several families; c, class; o, order; n, natant decapods.

Common Name

					couc	
	Demospongiae (c)	Ancorinidae	Knobbly sandpaper sponge (s)	Ancorina novaezelandiae	ANZ	30
	Demospongiae (c)	Geodiidae	Ostrich egg sponge (s)	Geodinella vestigifera	GVE	31
	Demospongiae (c)	Pachastrellidae	Fibreglass cup sponge (s)	Poecillastra laminaris	PLN	32
	Demospongiae (c)	Pachastrellidae	Yoyo sponge (s)	Thenea novaezelandiae	THN	33
	Demospongiae (c)	Irciniidae	Rubber sponge (s)	Psammocinia sp.	PHW	34
	Demospongiae (c)	Suberitidae	Fleshy club sponge (s)	Suberites affinis	SUA	35
_	Demospongiae (c)	Callyspongiidae	Airy finger sponge (s)	Callyspongia sp.	CRM	36
)ges	Demospongiae (c)	Corallistidae	Smooth white cup sponge (s)	Corallistes fulvodesmus	CFU	37
spor	Demospongiae (c)	Scleritodermiidae	Pimpled ear sponge (s)	Aciculites pulchra	APU	38
	Demospongiae (c)	Crellidae	Orange frond sponge (s)	Crella incrustans	CIC	39
	Demospongiae (c)	Hymedesmiidae	Grey fibrous massive sponge (g)	Phorbas spp.	PHB	40
	Demospongiae (c)	Tetillidae	Furry oval sponge (s)	Tetilla leptoderma	TLD	41
	Hexactinellida (c)	Farreidae	Lacey honeycomb sponge (s)	Farrea sp.	FAR	42
	Hexactinellida (c)	Euplectellidae	Basket-weave horn sponge (s)	Euplectella regalis	ERE	43
	Hexactinellida (c)	Rossellidae	Floppy tubular sponge (s)	Hyalascus sp.	HYA	44
	Hexactinellida (c)		Glass sponges (c)		GLS	45
	Actiniaria (o)	Actiniidae	Deepsea anemones (g+)	Bolocera spp.	BOC	51
	Actiniaria (o)	Actinostolidae	Smooth deepsea anemones (f)		ACS	52
	Actiniaria (o)	Hormathiidae	Warty deepsea anemones (f)		HMT	53
	Actiniaria (o)	Liponematidae	Deepsea anemones (g)	Liponema spp.	LIP	54
	Alcyonacea (o)	Alcyoniidae	Gigantic coral (s)	Anthomastus (Bathyalcyon) robustus	ARO	55
	Alcyonacea (o)	Clavulariidae	Long polyp soft corals (g)	Telesto spp.	TLO	56
	∞Antipatharia (o)	Leiopathidae	Leiopathes black coral (g)	Leiopathes secunda	LSE	57
	∞Antipatharia (o)		Black corals (o)		СОВ	58
(sp	Gorgonacea (o)	Coralliidae	Precious corals (g+)	Corallium spp.	CLL	59
'droi	Gorgonacea (o)	Paragorgiidae	Bubblegum coral (s)	Paragorgia arborea	PAB	60
, h	Gorgonacea/ (o)	Chrysogorgiidae	Golden corals (g+)	Chrysogorgia spp.	CHR	61
llyfis	Gorgonacea/ (o)	Isididae	Branching bamboo coral (g)	Keratoisis spp.	BOO	62
corals, jellyfish, hydroids)	Gorgonacea/ (o)	Isididae	Bamboo coral (f)	Lepidisis spp.	LLE	63
ora	Gorgonacea/ (o)	Isididae	Bamboo coral (f)		ISI	64
_	Gorgonacea/ (o)	Primnoidae	Bottlebrush coral (g)	Thouarella spp.	THO	65
mom	Anthoathecata (o)	Stylasteridae	White hydrocoral (s)	Calyptopora reticulata	CRE	66
(anemones,	∞Anthoathecata (o)	Stylasteridae	Red hydrocorals (g)	Errina spp.	ERR	67
	Anthoathecata (o)	Stylasteridae	Spiny white hydrocorals (g)	Lepidotheca spp.	LPT	68
	Pennatulacea (o)	Pteroeididae	Siboga sea pen (s)	Gyrophyllum sibogae	GYS	69
_	Pennatulacea (o)	Pennatulidae	Purple sea pen (g)	Pennatula spp.	PNN	70
	Scleractinia (o)	Caryophyllidae	Solitary bowl coral (s)	Stephanocyathus platypus	STP	71
	Scleractinia (o)	Caryophyllidae	Carnation cup coral (g)	Caryophyllia spp.	CAY	72
	Scleractinia (o)	Caryophyllidae	Crested cup coral (s)	Desmophyllum dianthus	DDI	73
	Scleractinia (o)	Caryophyllidae	Bushy hard coral (s)	Goniocorella dumosa	GDU	74
	Scleractinia (o)	Caryophyllidae	Deepwater branching coral (g+)	Solenosmilia variabilis	SVA	75

[∞] Protected under the Wildlife Act 1953

Scleractinia (o)	Flabellidae	Flabellum cup corals (g)	Flabellum spp.	COF	77
Scleractinia (o)	Oculinidae	Madrepora coral (g)	Madrepora oculata	МОС	78
Scleractinia (o)	Oculinidae	Deepwater branching coral (g+)	Oculina virgosa	OVI	79
Zoanthidea (o)	Epizoanthidae	Zoanthid anemone (o)	Epizoanthus sp.	EPZ	80
Amphinomida (o)	Amphinomidae	Fire worm (s)	Chloeia inermis	CIM	85
Eunicida (o)	Eunicidae	Eunice sea-worm (s)	Eunice (undescribed)	EUN	86
Eunicida (o)	Onuphidae	Quill worm (g)	Hyalinoecia tubicola	HTU	87
Phyllodocida (o)	Aphroditidae	Sea mouse (f)	Aphrodita spp.	ADT	88
Phyllodocida (o)	Polynoidae	Thermiphione scaleworm (g)	Thermiphione (undescribed)	THE	89
Bivalvia (c)	Limidae	Giant file shell (s)	Acesta maui	AMA	97
Bivalvia (c)	Limidae	Lesser giant file shell (s)	Acesta saginata	ASG	98
	Pectinidae		-		99
Bivalvia (c) Bivalvia (c)	Pectinidae Pectinidae	Queen scallop (s) Scallop (f)	Zygochlamys delicatula Delectopecten fosterianus	QSC DFO	100
Bivalvia (c)	Pectinidae		Veprichlamys kiwaensis	VKI	100
		Scallop (f)			
Bivalvia (c)	Euciroidae	Euciroa bivalve (g)	Euciroa galatheae	EGA	102
Cephalopoda (c)	Octopodidae	Deepwater octopus (f)	Benthoctopus spp.	BNO	103
Cephalopoda (c)	Octopodidae	Yellow octopus (s)	Enteroctopus zealandicus	EZE	104
Cephalopoda (c)	Octopodidae	Deepwater octopus (s+)	Graneledone spp.	DWO	105
Cephalopoda (c)	Octopodidae	Common octopus (s)	Pinnoctopus cordiformis	OCT	106
Cephalopoda (c)	Opisthoteuthididae	Umbrella octopus (s)	Opisthoteuthis spp.	OPI	107
Cephalopoda (c)	Architeuthidae	Giant squid (g)	Architeuthis spp.	GSQ	108
Cephalopoda (c)	Cranchiidae	Glass squid (f)		CHQ	109
Cephalopoda (c)	Histioteuthidae	Violet squid (g)	Histioteuthis spp.	VSQ	110
Cephalopoda (c)	Ommastrephidae	Gould's arrow squid (s)	Nototodarus gouldi	NOG	111
Cephalopoda (c)	Ommastrephidae	Sloan's arrow squid (s)	Nototodarus sloanii	NOS	112
Cephalopoda (c)	Ommastrephidae	Ommastrephid squid (g)	Ommastrephes spp.	OMM	113
Cephalopoda (c)	Ommastrephidae	Todarodes squid (g)	Todarodes filippovae	TSQ	114
Cephalopoda (c)	Onychoteuthidae	Warty squid (g)	Moroteuthis ingens	MIQ	115
Cephalopoda (c)	Onychoteuthidae	Warty squid (g)	Moroteuthis robsoni	MRQ	116
Cephalopoda (c)	Pholidoteuthidae	Large red scaly squid (s)	Pholidoteuthis boschmai	PSQ	117
Gastropoda (c)	Capulidae	Cap limpet (s)	Malluvium calcareum	MCC	118
Gastropoda (c)	Ranellidae	Tritons (f)	Fusitriton magellanicus	FMA	119
Gastropoda (c)	Buccinidae	Whelk (f+)	Aeneator recens	AER	120
Gastropoda (c)	Buccinidae	Knobbed Whelk (f+)	Austrofusus glans	KWH	121
Gastropoda (c)	Buccinidae	Whelk (f+)	Penion chathamensis	PCH	122
Gastropoda (c)	Turbinellidae	Pagoda shell (s)	Coluzea mariae	CMR	123
Gastropoda (c)	Turridae	Turrid (f)	Comitas onokeana vivens	COV	124
Gastropoda (c)	Volutidae	Volute (f)	Alcithoe larochei	ALL	125
Gastropoda (c)	Volutidae	Volute (f)	Alcithoe wilsonae	AWI	126
Gastropoda (c)	Volutidae	Golden volute (s)	Provocator mirabilis	GVO	127
Gastropoda (c)	Nudibranchia (o)	Sea slug, Nudibranch (o)		NUD	128
Gastropoda (c)	Calliostomatidae	Maurea (s)	Calliostoma selectum	CSS	129
Gastropoda (c)	Calliostomatidae	Top shell (f+)	Calliostoma turnerarum	CTN	130
Polyplacophora (c)		Chiton (c)		CHT	131
Amphipoda (o)	Eurytheneidae	Amphipod (o)	Eurythenes gryllus	EUG	139
Decapoda (o)	Atelecyclidae	Pteropeltarion crab (s)	Pteropeltarion	PNO	140
- (-)	,	(-)	novaezelandiae		

(Isopods, amphipods, mysids, prawns, lobsters, crabs, barnacles, sea spiders)

Decapoda (o)	Atelecyclidae	Frilled crab (s)	Trichopeltarion fantasticum	TFA	141
Decapoda (o)	Chirostylidae	Squat lobsters (f+)	Gastroptychus spp.	GTC	142
Decapoda (o)	Chirostylidae	Squat lobsters (f+)	Uroptychus spp.	URP	143
Decapoda (o)	Galatheidae	Squat lobster (g)	Munida spp.	MNI	144
Decapoda (o)	Geryonidae	Red crab (s)	Chaceon bicolor	CHC	145
Decapoda (o)	Goneplacidae	Two-spined crab (s)	Carcinoplax victoriensis	CVI	146
Decapoda (o)	Goneplacidae	Policeman crab (s)	Neommatocarcinus huttoni	NHU	147
Decapoda (o)	Homolidae	Antlered crab (s)	Dagnaudus petterdi	DAP	148
Decapoda (o)	Homolidae	Carrier crab (s)	Homola orientalis	HOO	149
Decapoda (o)	Homolidae	Yaldwyn's crab (s)	Yaldwynopsis spinimana	YSP	150
Decapoda (o)	Inachindae	Dell's spider crab (s)	Platymaia maoria	PTM	151
Decapoda (o)	Inachindae	Deep-sea spider crab (s)	Vitjazmaia latidactyla	VIT	152
Decapoda (o)	Lithodidae	Long-spined king crab (s)	Lithodes cf. longispinus	LLT	153
Decapoda (o)	Lithodidae	Murray's king crab (s)	Lithodes murrayi	LMU	154
Decapoda (o)	Lithodidae	Brodie's king crab (s)	Neolithodes brodiei	NEB	155
Decapoda (o)	Lithodidae	Warty king crab (s)	Paralomis dawsoni	PDA	156
Decapoda (o)	Lithodidae	Prickly king crab (s)	Paralomis zealandica	PZE	157
Decapoda (o)	Majidae	Giant spider crab (s)	Jacquinotia edwardsii	GSC	158
Decapoda (o)	Majidae	Giant masking crab (s)	Leptomithrax australis	SSC	159
Decapoda (o)	Majidae	Garrick's masking crab (s)	Leptomithrax garricki	GMC	160
Decapoda (o)	Majidae	Long-handed masking crab (s)	Leptomithrax longimanus	LHC	161
Decapoda (o)	Majidae	Long-legged masking crab (s)	Leptomithrax longipes	LLC	162
Decapoda (o)	Majidae	Spiny masking crab (s)	Teratomaia richardsoni	SMK	163
Decapoda (o)	Nephropidae	Scampi (f)	Metanephrops challengeri	SCI	164
Decapoda (o)	Paguridae	Hermit crab (f+)	Diacanthurus rubricatus	DIR	165
Decapoda (o)	Palinuridae	Deepwater rock lobster (s)	Projasus parkeri	PPA	166
Decapoda (o)	Parapaguridae	Hermit crab (f+)	Sympagurus dimorphus	SDM	167
Decapoda (o)	Polychelidae	Deepsea blind lobster (s)	Polycheles spp.	PLY	168
Decapoda (o)	Portunidae	Dwarf swimming crab (s)	Liocarcinus corrugatus	LCO	169
Decapoda (o)	Portunidae	Hairy red swimming crab (s)	Nectocarcinus antarcticus	NCA	170
Decapoda (o)	Portunidae	Smooth red swimming crab (s)	Nectocarcinus bennetti	NCB	171
Decapoda (o)	Portunidae	Paddle crab (s+)	Ovalipes catharus	PAD	172
Decapoda (o)	Portunidae	Swimming crab (f)	Ovalipes molleri	OVM	173
Decapoda (o)	Scyllaridae	Prawn killer (s+)	Ibacus alticrenatus	PRK	174
Isopoda (o)	Aegidae	Fish biter (s)	Aega monophthalma	AMO	175
Isopoda (o)	Cymothoidae	Gill biter or tongue biter (f)	Elthusa neocytta	ENE	176
Isopoda (o)	Cymothoidae	Gill biter (s)	Elthusa propinqua	ELP	177
Isopoda (o)	Serolidae	Spiny serolid isopod (s)	Acutiserolis spp.	ACU	178
Lophogastrida (o)	Gnathophausiidae	Giant red mysid (s)	Neognathophausia ingens	NEI	179
Natantia (n)	Aristaeidae	Royal red prawn (s)	Aristaeomorpha foliacea	AFO	180
Natantia (n)	Aristaeidae	Scarlet prawn (s)	Aristaeopsis edwardsiana	PED	181
Natantia (n)	Campylonotidae	Sabre prawn (s)	Campylonotus rathbunae	CAM	182
Natantia (n)	Glyphocrangonidae	Goblin prawn (s)	Glyphocrangon lowryi	GLO	183
Natantia (n)	Nematocarcinidae	Omega prawn (s)	Lipkius holthuisi	LHO	184
Natantia (n)	Nematocarcinidae	Spider prawn (f)	Nematocarcinus spp.	NEC	185
Natantia (n)	Oplophoridae	Subantarctic ruby prawn (s)	Acanthephyra spp.	ACA	186
Natantia (n)	Oplophoridae	Scarlet prawn (s)	Notostomus auriculatus	NAU	187
Natantia (n)	Oplophoridae	Deepwater prawn (s+)	Oplophorus spp.	OPP	188
Natantia (n)	Pandalidae	Golden prawn (s)	Plesionika martia	PLM	189
Natantia (n)	Pasiphaeidae	Deepwater prawn (s)	Pasiphaea aff. tarda	PTA	190
. rararma (m)	. adipitadiado	2 35p. alo. plamii (5)	. Loipilaca all, lalaa	, .	175

FUN

Funchalia spp.

191

` '					
Natantia (n)	Sergestidae	Sergestid prawn (g)	Sergestes spp.	SER	192
Natantia (n)	Solenoceridae	Jack-knife prawn (s)	Haliporoides sibogae	HSI	193
Pantopoda (o)	Colossendeidae	Giant sea spiders (g)	Colossendeis spp.	PYC	194
Thoracica (o)	Scalpellidae	Stalked barnacles (f+)		SBN	195
Gymnolaemata (c)		Erect cheilostome bryozoan (s)	Hippellozoon novaezelandiae	HNO	201
Stenolaemata (c)		Erect cyclostome bryozoans (s+)		ECB	202
Asteroidea (c)	Brisingidae‡	Armless stars (f+)		BRG	207
Asteroidea (c)	Asteriidae	Cat's-foot star (s)	Cosmasterias dyscrita	CDY	208
Asteroidea (c)	Asteriidae	Sea-star (c)	Pseudechinaster rubens	PRU	209
Asteroidea (c)	Asteriidae	Cross-fish (s)	Sclerasterias mollis	SMO	210
Asteroidea (c)	Zoroasteridae	Rat-tail stars (g)	Zoroaster spp.	ZOR	211
Asteroidea (c)	Benthopectinidae	Sea-star (c)	Benthopecten spp.	BES	212
Asteroidea (c)	Benthopectinidae	Sea-star (c)	Cheiraster monopedicellaris	СМР	213
Asteroidea (c)	Astropectinidae	Magnificent sea-star (s)	Dipsacaster magnificus	DMG	214
Asteroidea (c)	Astropectinidae	Abyssal star (s)	Plutonaster knoxi	PKN	215
Asteroidea (c)	Astropectinidae	Geometric star (s)	Psilaster acuminatus	PSI	216
Asteroidea (c)	Radiasteridae	Sea-star (c)	Radiaster gracilis	RGR	217
Asteroidea (c)	Echinasteridae	Sea-star (c)	Henricia compacta	HEC	218
Asteroidea (c)	Astropectinidae	Sea-star (c)	Proserpinaster neozelanicus	PNE	219
Asteroidea (c)	Goniasteridae	Pentagon star (s+)	Ceramaster patagonicus	CPA	220
Asteroidea (c)	Goniasteridae	Trojan star (s)	Hippasteria phrygiana	HTR	221
Asteroidea (c)	Goniasteridae	Rock star (s)	Lithosoma novaezelandiae	LNV	222
Asteroidea (c)	Goniasteridae	Sladen's star (s)	Mediaster sladeni	MSL	223
Asteroidea (c)	Goniasteridae	Sea-star (c)	Pillsburiaster aoteanus	PAO	224
Asteroidea (c)	Odontasteridae	Pentagonal tooth-star (s)	Odontaster benhami	ODT	225
Asteroidea (c)	Pterasteridae	Sea-star (c)	Diplopteraster sp.	DPP	226
Asteroidea (c)	Pterasteridae	Sea-star (c)	Hymenaster carnosus	HYC	227
Asteroidea (c)	Solasteridae	Sun-star (f)	Crossaster multispinus	CJA	228
Asteroidea (c)	Solasteridae	Chubby sun-star (s)	Solaster torulatus	SOT	229
Crinoidea (c)		Feather stars (o)		CMT	230
Crinoidea (c)		Sea lilies with cirri (o)		CRN	231
Crinoidea (c)		Sea lilies without cirri (o+)		CRN	232
Echinoidea (c)	Cidaridae	Parasol urchin (s)	Goniocidaris parasol	GPA	233
Echinoidea (c)	Cidaridae	Umbrella urchin (s)	Goniocidaris umbraculum	GOU	234
Echinoidea (c)	Cidaridae	Cidaroid urchin (o)	Ogmocidaris benhami	OBE	235
Echinoidea (c)	Cidaridae	Cidaroid urchin (o)	Stereocidaris spp.	STC	236
Echinoidea (c)	Histocidaridae	Cidaroid urchin (o)	Histocidaris spp.	HIS	237
Echinoidea (c)	Histocidaridae	Cidaroid urchin (o)	Poriocidaris purpurata	PCD	238
Echinoidea (c)	Laganidae	Sand dollar (o)	Peronella hinemoae	PHI	239
Echinoidea (c)	Echinidae	Deepsea urchin (s)	Dermechinus horridus	DHO	240
Echinoidea (c)	Echinidae	Deepsea kina (s)	Gracilechinus multidentatus	GRM	241
Echinoidea (c)	Echinothuriidae	Tam O'Shanters (o)		ECT	242
Echinoidea (c)	Echinothuriidae, Phormosomatidae	Tam O'Shanters (o)		TAM	243

Natantia (n)

Penaeidae

Funchalia prawn (s)

Echinoidea (c)	Phormosomatidae	Tam O'Shanters (o)	Phormosoma spp.	PHM	244
Echinoidea (c)	Pedinidae	Banded-spine urchin (s)	Caenopedina novaezelandiae	CNO	245
Echinoidea (c)	Pedinidae	Sea urchin (c)	Caenopedina otagoensis	CAO	246
Echinoidea (c)	Pedinidae	Giant purple pedinid (s)	Caenopedina sp.	CAL	247
Echinoidea (c)	Spatangidae	Microsoft mouse (s)	Paramaretia peloria	PMU	248
Echinoidea (c)	Spatangidae	Matheson's heart urchin (s)	Spatangus mathesoni	SMT	249
Echinoidea (c)	Spatangidae	Purple-heart urchin (s)	Spatangus multispinus	SPT	250
Echinoidea (c)	Temnopleuridae	Fleming's urchin (s)	Pseudechinus flemingi	PFL	251
Holothuroidea (c)	Synallactidae	Sea cucumbers (c)	Bathyplotes moseleyi	BAM	252
Holothuroidea (c)	Synallactidae	Sea cucumbers (c)	Pseudostichopus mollis	PMO	253
Holothuroidea (c)	Laetmogonidae	Sea cucumbers (c)	Laetmogone sp.	LAG	254
Holothuroidea (c)	Laetmogonidae	Sea cucumbers (c)	Pannychia moseleyi	PAM	255
Holothuroidea (c)	Pelagothuridae	Sea cucumbers (c)	Enypniastes eximia	EEX	256
Holothuroidea (c)	Psychropotidae	Sea cucumbers (c)	Benthodytes sp.	BTD	257
Holothuroidea (c)		Sea cucumbers (c)		HTH	258
Ophiuroidea (c)	Asteroschematidae	Brittle star (c)	Ophiocreas sibogae	OSI	259
Ophiuroidea (c)	Gorgonocephalidae	Waite's snake-star (s)	Astrothorax waitei	AWA	260
Ophiuroidea (c)	Gorgonocephalidae	Gorgon's head basket-stars (g)	Gorgonocephalus spp.	GOR	261
Ophiuroidea (c)	Ophiodermatidae	Deepsea brittle star (s)	Bathypectinura heros	BHE	262
Ophiuroidea (c)	Ophiuridae	Brittle star (c)	Ophiomusium lymani	OLY	263

an an

Ascidacea (c)		Sea squirt or Ascidian (c)		ASC	269
Thaliacea (c)	Salpidae	Salp (c)	Pyrosoma atlanticum	PYR	270

